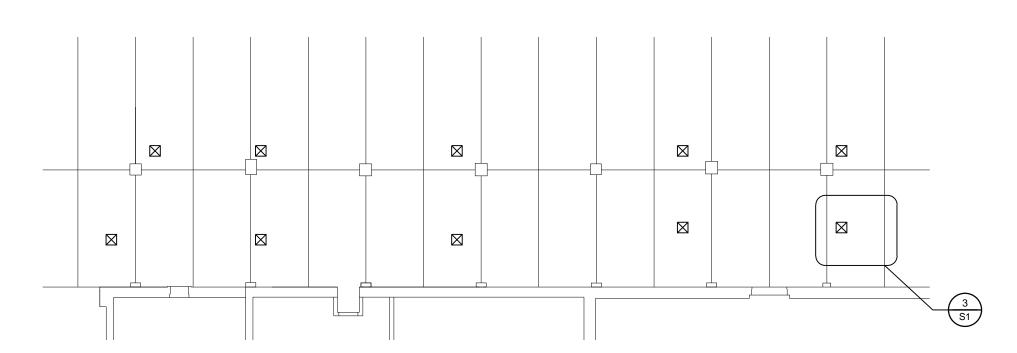
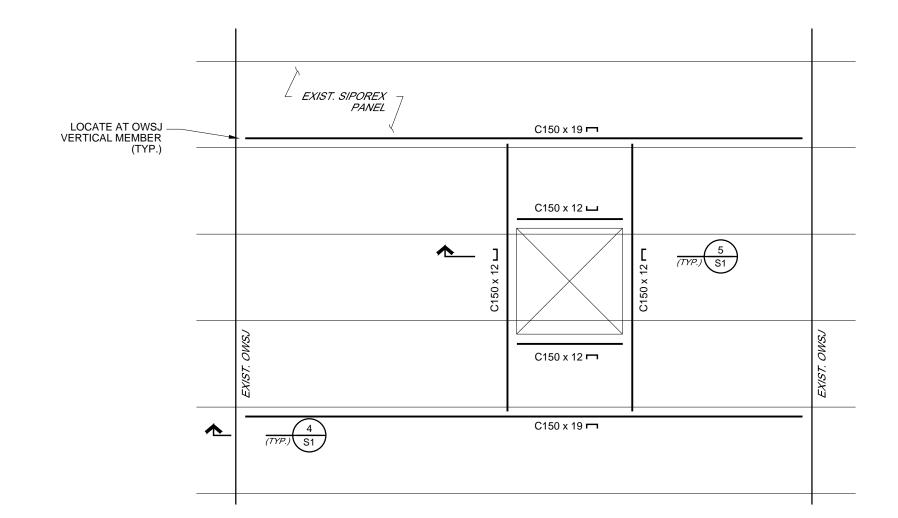


ROOF KEY PLAN SCALE: 1:500



PART ROOF PLAN - OPTION 2 (560 x 560 OPENINGS) DWG.'S FOR LOCATIONS) SCALE: 1:200



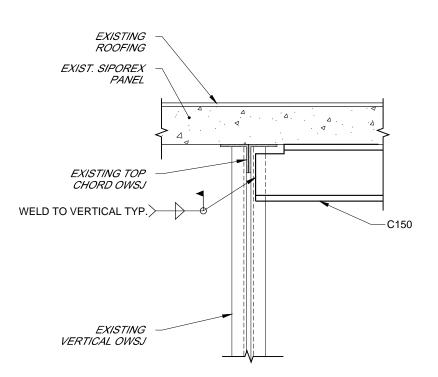
PLAN - ROOF OPENING OPTION 2 SCALE: 1:50

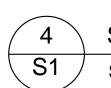
GENERAL NOTES:

STRUCTURAL STEEL:

ALL STRUCTURAL STEEL SHALL CONFORM TO CSA G40.21-M98, GRADE

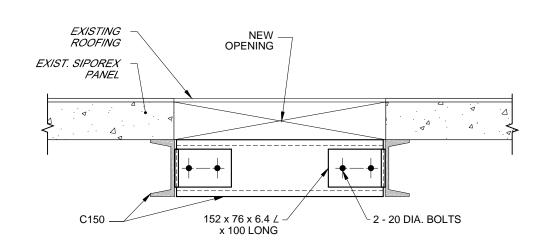
- ALL WELDING MATERIALS SHALL CONFORM TO CSA W48.06.
- WELDING SHALL CONFORM TO CSA W59-03 AND SHALL BE CARRIED OUT BY WELDERS QUALIFIED BY THE CANADIAN WELDING BUREAU.
- ALL BOLTS SHALL BE 3/4" DIA. HIGH TENSILE BOLTS CONFORMING TO ASTM A325.
- THE CONTRACTOR SHALL SUBMIT FOR REVIEW SHOP DRAWINGS OF THE STRUCTURAL STEEL, INCLUDING ERECTION AND SHOP DETAIL DRAWINGS.
- ALL STRUCTURAL STEEL SHALL BE SHOP-PRIMED WITH PRIMER CONFORMING TO CAN/CGSB 1-40-97 "ANTI-CORROSIVE STRUCTURAL STEEL ALKYD PRIMER." AFTER ERECTION, APPLY TWO COATS OF GOOD-QUALITY ALKYD PAINT (COLOUR - GREY).
- THE CONTRACTOR SHALL VERIFY ALL DIMENSIONS ON SITE BEFORE THE START OF FABRICATION.
- ALL STRUCTURAL STEEL WORK SHALL CONFORM TO CSA S16-01.
- ALL NEW OPENING LOCATIONS TO BE SITE VERIFIED BY ENGINEER PRIOR TO DEMOLITION OF SIPOREX ROOF PANELS.





SECTION

SCALE: 1:10





SCALE: 1:10

Canadä

Public Works and Government Services Services gouvernementaux Canada Travaux publics et services gouvernementaux HEALTH CANADA SANTÉ CANADA



ILG AND ILG INC ARCHITECTURE & INTERIOR DESIGN 200 General Ave., Ottawa, Ontario K1Z 7W8 Phone: 613 231 2379 ILG.and.ILG@Architects-InteriorDesigners.com

☐ Leibe Engineering Associates

Consulting Engineers / Ingenieurs-Conseils 22 Antares Drive, Suite 201 Nepean, Ontario, K2E 7Z6 tel: (613) 723-7765 fax: (613) 723-0095



Contractor to verify all dimensions & conditions on site and immediately notify the engineed of all discrepancies.

2	ISSUED FOR TENDER	2014/
1	ISSUED FOR 99% COMPLETION	2014/0
vicione	do o orienti o re	40

visions		description	
	P	A detail no. no. du detail B location drawing no.	A
		sur dessin no. C drawing no. dessin no.	В

HEALTH CANADA OCCUPATIONAL HEALTH UNIT (OHU) MODERNIZATION PROJECT

51 CHARDON DRIVEWAY TUNNEY'S PASTURE

dessin OHU: **ROOF OPENINGS - PLAN** AND DETAILS

Designed By		Conçu pa
Date		(yyyy/mm/dd
Drawn By	PDM	Dessiné pa
Date	2014/09/19	(yyyy/mm/dd
Reviewed By	RL	Examiné pa
Date	2014/09/23	(yyyy/mm/dd
Approved By		Approuvé pa
Date		(yyyy/mm/dd
Tender		Soumission
	VALÉRIE PAQUETTE	
Project Manage		ateur de projets
Project no.		No. du proje
	H-018221	

S1

No. du dessin